

PHASECHECK & AMCHECK

Advanced High Performance Dual Probe/Dual Frequency Eddy Current Flaw Detectors with C-Scan Capability.



- Based on the well respected AeroCheck+. Sharing the same look and feel user interface, means that users will more quickly be able to become familiar with operation.
- · Flexible Dual Bridge and Reflection probe inspection.
- · Connection of two encoders for XY scanning.
- Automatic Control and C-Scan Data Acquisition using a 2 axis stepper motor scanner.
- Ability to post analyse data for peer review and audit purposes.
- Readily incorporate C-Scan inspection results in a report.

PHASECHECK

Dual frequency high performance eddy current flaw detector with C-Scan capability.

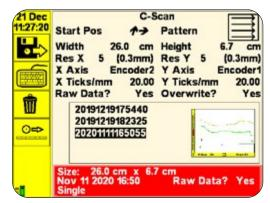


They say "A picture is worth a 1000 words", to date "pictures" (C-Scans) in eddy current have been limited to expensive large laboratory instruments. Now for the first time C-Scan data is available in a hand-held eddy current flaw detector package, the PhaseCheck.

The PhaseCheck carries all the features and performance of the AeroCheck+ Eddy Current Flaw Detector combined with the ability to scan areas and document inspection results using a C-Scan display and X/Y and R/Theta manual scanners with an easy scan calibration. Flexible encoder configuration will allow various scanner mechanisms to be interfaced. C-Scans can be exported as a Bitmap, Excel spreadsheet or raw data file for subsequent analysis.

PHASECHECK Applications

- Recording of the results of an inspection on a large area at a 1mm by 1mm resolution can be as large as an area up to 1m by 1m in one data file, with dual channel data.
- Providing pictorial representation of inspection results.
- Enables peer review of data collected (both on instrument or on a desktop computer). As the underlying data is recorded the data may be manipulated to further enhance the data. Data files can also be analysed remotely.




Scanner Control Menu facilitates rapid setup of an automated scan.



• The PhaseCheck C-Scan menu allows easy, flexible encoder setup and scan parameter setting. Can be used with a single axis encoder to produce a C-Scan.

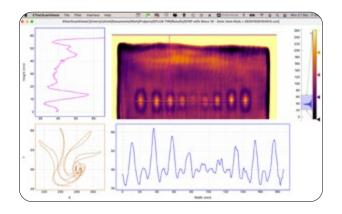
Supported Scanners & Encoders





X/Y Automated Scanner

Portable Manual X/Y & R/Theta Scanner

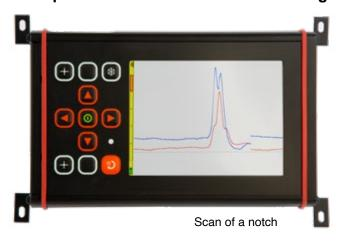


ETherScan Viewer Post Test Analysis Software

The data recorded in the C-Scan can be further analysed on-board the instrument by changing the channel views, the phase and gain, or exported for further analysis using the post analysis PC Application ETherScanViewer.

AMCHECK

Developed with the Additive Manufacturing industry in mind.



The AMCheck can be conveniently panel mounted for inspection of Additive Manufactured (AM) parts during inspection.

Using the ETher NDE instrument, DLL data may be streamed over USB to the AM host computer for display, analysis and reporting.

AMCHECK Applications

- Designed as a Turnkey solution for AM manufacturers needing to add or retro-fit Eddy Current inspection to an Additive Manufacturing CNC or Robotic System.
- Eddy Current's unique non-contact and intrinsically hassle free attributes (no couplant, no effluent and no radiation) means it is the best solution for inprocess NDT. Allowing the part to be inspected during manufacture, one or more layers at a time.



Image courtesy of Hybrid Manufacturing Technologies





Incremental Miniature Encoder Incremental Miniature Encoder with Spring Lever and Measuring Wheel



SPECIFICATION								
		C-Scan						
		Eddy Current Single Probe Frequency						
Operating Modes	Eddy Current Modes	Eddy Current Dual Probe Frequency						
Wiodos	Wodes	Eddy Current 2 Probe, 2 Channel						
		Rotating Drive						
		Conductivity with thickness						
	Connectors	Simultaneous probe operation possible using LEMO 12 way and LEMO 4 way						
		12-Way LEMO 2B (Absolute, Bridge, Reflection, Rotary, Conductivity)						
Probe		4-Way LEMO 0B (Bridge, Reflection)						
	Rotary	600-3000 rpm. ETher Mercury Drive (ADR002) and Saturn (ARD001), Hocking 33A100, Rohmann MR3, SR1 and SR2 Drive (special adapter needed)						
	Conductivity	Option becomes active with use of AMCheck conductivity probe and cable.						
Frequency	Dual Frequency	10Hz - 12.8MHz & Mix -18 to +18dB on output						
	Overall	-18 to + 104dB, 0.1, 1 and 6dB steps (104dB maximum)						
Gain	Input	0dB or 12dB						
Gaiii	Drive	0dB, 6dB and 10dB (0dB reference 1mW into 50 ohm).						
	Max X/Y Ratio	+/-100.0 dB						
Phase	Range	0.0-359.9°, 0.1° steps						
Filters	High Pass	DC to 2kHz or Low Pass Filter, which ever is lower in 1Hz steps. Plus variable adaptive balance drift compensation 0.01 - 0.5 Hz (6 steps).						
	Low Pass	1Hz to 2kHz or a quarter of the lowest test frequency, which ever is lower in 1 Hz steps.						
Balance	Manual	14 internal balance loads; 2.2μH, 5.0μH, 6.0μH, 6.5μH, 7.0μH, 7.5μH, 8.2μH, 12μH, 15μH, 18μH, 22μH, 30μH, 47μH, 82μH						
Load	Automatic	Optimised balance load selection.						
	Frequency	Full frequency range available on both channels						
Mix	Probe Mode	Simultaneous reflection / bridge and absolute including simultaneous two probe Differential and Absolute						
Channel	Mix Gain	X/Y -18 to +18dB						
	Mix Phase	0.0-359.9°, 0.1° steps						
Alarm	Alarm Box Fully configurable, Freeze, Tone or Visual.							
Gates	Sector	Fully configurable, Freeze, Tone or Visual.						
	Туре	5.7" (145mm), 18 bit Colour, daylight readable.						
	Viewable Area	115.2mm (Horizontal) x 86.4mm (Vertical)						
	Resolution	640 x 480 pixels						
	Flip	Manual or automatic screen orientation change to enable left or right handed use.						
	Configurable Screen	Full Screen, Single, Dual Spot or Dual Pane with variable size and location and function e.g. XY, Timebase, Waterfall and Meter.						
Display	Colour Schemes	User configurable Dark, Bright and Black & White						
	Display Modes	Spot, Time base (0.1-20 seconds x 1-200 sweeps, up to 55 seconds), Waterfall, Meter with peak hold and % readout, Distance (single axis, changes with direction), Strip Chart (single axis, unidirectional) and C-Scan.						
	Graticules	None, Grid (4 sizes 5, 10, 15 and 20% FSH), Polar (4 sizes 5, 10, 15 and 20% FSH)						
	Offset	Spot Position: Y =-50 to +50, X =-65 to +65%						
	Digital Spot Position Readout	Display in X,Y or R,θ						
	Summary	Display of all settings in Legacy Format						
	Media	Micro SD HC Card 32GB						
Removable Data Storage	Setup Storage	Over 10,000 settings						
	Stored Screen Shots	micro SD up to 32GB, holding over 10,000 screen shots						
	Recorded Data	Over 500 2.5 minute long data recordings.						
	Guides	10,000 Slides plus						
	C-Scan	Max no of C-Scan Data Files 1,000						

	Data Logging	Real-time recording of signal data and Replay on instruments and desktop PC up to 164 seconds		
Advanced Features	Guides	Create and display a slide show containing instructions, tutorials and procedures using Microsoft PowerPoint		
	Attachments	Screenshots and Data Recordings are saved in a folder with the name of the Settings.		
	Attacriments			
	Loop	Capture a live repetitive signal and then optimise the instrument settings (Phase, Gain, Filters) to simplify optimising the parameters		
	Trace	Allows a calibration reference signal to be stored on the screen and then compared with the live signal		
	Auto Phase	Allows phase angle to be automatically set to a pre-set angle		
Scanning	Connector	8 way LEMO 1b for encoder and scanner control		
	Encoder	2 phase 2 axis; =X/Y or R-Theta		
	Automatic	Controls and acquires data from a Stepper Motor Driven XY Scanner		
	Count Rate Max	100kHz		
	Resolution	Max size 1 million data points		
C-Scan	Scaling	0.1-999.9 pixels/mm.		
C-Scan	Typical Scan	120 by 100 mm at 0.1mm resolution.		
	Data Saved	Data stored as XY Pairs for 2 Channels. Data presentation X, Y, R or theta on CH1, Ch2 or Mix.		
	PC Connectivity	Open collector transistor (32v dc at 10mA max) available on 12 way LEMO.		
Outputs	Digital Volt Free Alarm	On Lemo 12 way Open collector transistor (36v dc at 10mA max).		
	VGA	Full 15 way VGA output (EC screens only)		
Languages		Selectable from English, French, Spanish, Italian, Portuguese, Russian, Japanese, Chinese, Turkish, Czec and Norwegian.		
Verification Levels		The system includes on delivery a 2 year validity Verification Level 2 detailed functional check and calibration as per ISO 15548-1:2013		
Power-on self test		The system performs a self test on start up of external ram, sd ram, accelerometer, Micro SD card, LCD screen buffer.		
Power	External	100-240 v 50-60Hz 30 Watts		
	Battery	Internal 7.2V nominal @ 3100mAh = 22.32 watt.hr		
	Running Time	Up to 8 hours with a 2MHz Pencil Probe 30% Back Light and up to 6 hours with a Rotary Drive 50% duty cycle.		
	Charging Time	2.5 hrs. charge time, Simultaneous charge and operation		
	Weight Including Internal Battery	kg, 2.9 lbs.		
Physical	Size (w x h x d)	237 x 146 x 53 mm / 9.3 x 5.7 x 2.1 inches		
	Material	Aluminium alloy Mg Si 0.5 powder-coated epoxy		
	Operating Temperature	-20 to +60 °C		
	Storage Temp	Storage for up to 12 months -20 to +35 °C Nominal +20 °C		
	IP Rating	IP54		



t: +44 (0)1582 767912 e: sales@ethernde.com www.ethernde.com

Endeavour House, 18 Brick Knoll Park, St Albans, Hertfordshire, AL1 5UG, United Kingdom



Dist	ribı	ıted	hv:
_,,,,,		icou	IJ.